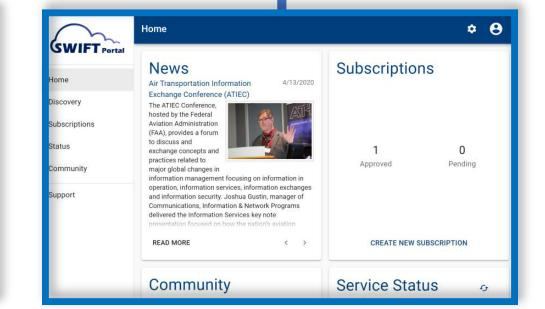






- Create an account https://portal.swim.faa.gov
- Registration Complete the form and click "REGISTER.
- Update your account information then click "SUBMIT."
- Email verification An email will be sent to the address provided on the previous page. Please validate the email address and click "SIGN
- Email confirmation You will be taken to a page notifying you that your email has been verified. Click "Back to Application."

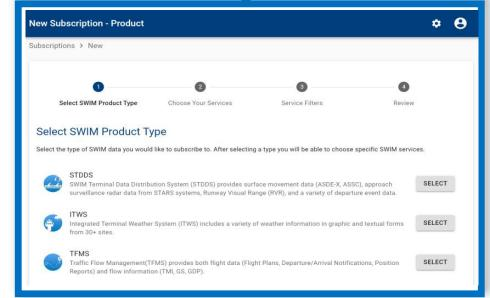


Portal Homepage Once logged in, you will be taken to the Portal Homepage.

From the Portal Homepage, you can:

- Learn more about SWIM services on the Discovery page.
- Create and manage your Subscriptions.
- Check the status of SWIM Infrastructure and Services.
- Engage in the Community forum
- View the Support page for additional help.




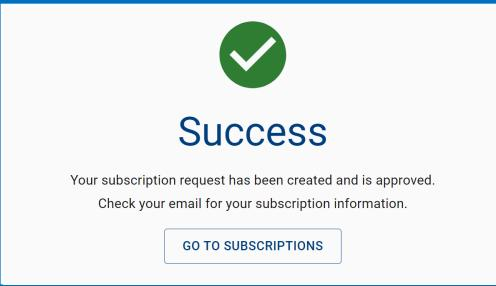


- Subscriptions To create and manage Subscriptions:
 - Select "Subscriptions" on the left menu bar
 - Select "Get Started Now"
 - Select a SWIM product type for your new subscription.
- User Access Agreement

All users MUST sign the FAA Access Agreement to be able to consume SWIM services

Filters Set up your data filters multiple filters can be applied for a single feed.





Consume SWIM Data Connect your consumer application to your approved subscription(s) and consume SWIM data.

Note: A sample client called the SWIM Jumpstart Kit is available for download from the SWIM website and the Portal Support Page under Guides.

SWIM SCDS Helpdesk Contact Information

- Enterprise Control Center (ECC) Contact Information:
- 855-FAA-NEMC (855-322-6362)
- Option "3" for Enterprise Services then "1" for SWIM Services (24/7/365)

Please identify yourself as an SCDS/Portal user

For additional documentation and Portal Support visit: https://support.swim.faa.gov/

Chrome or Firefox when accessing 9-ATO-SECC-OPS@faa.gov

Portal.

Note: The FAA recommends